# STIEBEL ELTRON Simply the Best

Point-of-Use Tankless for Handwashing



# Mini... Series

POINT-OF-USE
TANKLESS ELECTRIC WATER HEATERS











- Code-Compliant Thermostatic Model with Electronically Controlled Output Temperature
- > Proven Reliability
- > Exclusive Design Prevents Dry Firing
- > Extremely Compact Design
- > Unlimited Supply of Hot Water

800.582.8423

### Small & Reliable Water Heating for Handwashing

Stiebel Eltron Mini™ tankless water heaters are designed for installation at the point-of-use. Heating water instantaneously as it flows through the unit completely eliminates standby heat losses and saves energy.

The efficient heating elements are controlled by a flow switch. Additionally, all Mini™ water heaters are equipped with a safety high-limit with manual reset. The combination of meticulous German engineering and the best available materials ensures that every Mini™ is of the highest quality. They have been designed for many years of trouble-free service. Installation after installation has proven they have the lowest failure rates of any tankless water heaters in the industry. Nobody can compare with our exceptional reliability record and customer support services!

Simple and easy to install, Mini™ water heaters can be located above or below the fixture with water connections pointing up or down. No pressure relief valve, drains, or circulating pumps are needed.







E335-1 & E335-2-35



Tested and certified by WQA against NSF/ ANSI 372 for lead free compliance.



Mini<sup>™</sup>-E thermostatic tankless water heaters are the new electronically controlled version of our famous Mini<sup>™</sup> tankless electric water heaters for handwashing.

The thermostatic electronic control gives them additional features beyond the capabilities of the mechanical Mini™ models.

#### **Code-compliant hot water output**

The electronic control board in conjunction with an automatic flow rate control allow Mini™-E models to come factory set to deliver water at 100°F. They will maintain an accurate outlet water temperature, even if there are pressure fluctuations in the water supply. This makes them eligible for installation where output temperatures must be limited by code.

#### **Adjustable output temperatures**


Mini™-E models are factory set to deliver water at 100°F, but orders can be placed for factory adjustment at custom temperatures. Please inquire regarding specific needs. A Mini™-E can also be field adjusted by the installer and secured to the new setting.

#### Multiple sink capability

Mini<sup>™</sup>-E model 6-2 can be plumbed to supply warm water for hand washing to two sinks in warm climates.



Safety pressure cut-out Advanced Direct Coil Technology™



#### Mini™ Sizing Guide Handwashing Sink Tankless Electric Water Heater



- ¹ Mini™ 2-1 is internally restricted to 0.32 GPM. Mini™-E 2-1 is internally restricted to 0.40 GPM.
- <sup>2</sup> Mini<sup>™</sup>-E 6-2 is capable of supplying 2 sinks in Warm (Southern) Climate and ships with two 0.5 GPM pressure compensating flow reducer/aerators that must be installed. Substitute with a 1.0 GPM pressure compensating flow reducer/aerator if plumbed to 1 sink. Mini<sup>™</sup> 2-1, 2.5-1, 3-1 & Mini<sup>™</sup>-E 2-1, 2.5-1, 3-1 ship with a 0.5 GPM pressure compensating flow reducer/aerator that must be installed. Mini<sup>™</sup> 3.5-1, 4-2 & Mini<sup>™</sup>-E 4-2 ship with a 0.66 GPM pressure compensating flow reducer/aerator that must be installed.

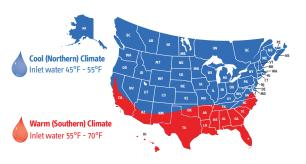
**Stiebel Eltron Mini**<sup>™</sup> tankless electric water heaters are the ideal choice for point-of-use handwashing applications:

#### Commercial Industrial Institutional

- Office buildings
- Stores
- > Malls
- > Warehouses
- > Restaurants
- > Gas stations
- > Schools
- > Hotels/Motels
- > Commercial condominiums
- Manufacturing facilities

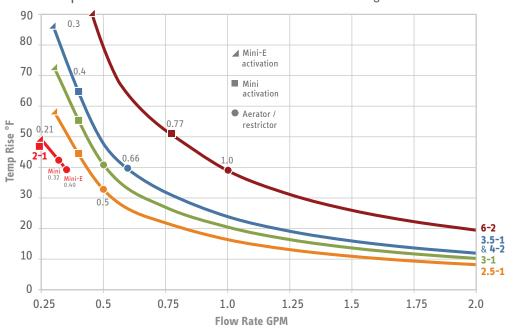
#### Residential

- > Bathroom sinks
- > Laundry areas
- > Cabins/cottages



Recommendations for 240 V models are correct if installed with 240 V service. Increase one model size if unit will be installed with 208 V service. Call Stiebel Eltron at 800.582.8423 if you have any sizing questions, or if you have an out-of-the-ordinary situation. Stiebel Eltron service representatives can make recommendations on sizing, or provide assistance with our water heaters, to both homeowners and professional installers.

#### Temperature Rise vs. Flow Rate at Max. Rated Voltage





#### **Technical Data**





Tested and certified by WQA against NSF/ANSI 372 for lead free compliance.

ISO 9001

Mechanical models: Thermostatic models:	Mini <sup>™</sup> <b>2-1</b> 231045 Mini <sup>™</sup> -E <b>2-1</b> 236011	Mini™ 2.5-1 232098 Mini™-E 2.5-1 236135	Mini™ <b>3-1</b> 220816 Mini™-E <b>3-1</b> 236010	Mini™ 3.5-1 232099 Mini™-E 3.5-1 236136	Mini™ <b>4-2</b> 222039 Mini™-E <b>4-2</b> 236009	Mini™ 6-2 22081 Mini™-E 6-2 236
<b>Phase</b> - 50/60 Hz	1					
Voltage <sup>1</sup>	120 V	120 V	120 V	120 V	240 V or 208 V	240 V or 208 V
Wattage	1.8 kW	2.4 kW	3.0 kW	3.5 kW	3.5 kW 2.6 kW	5.7 kW 4.3 kW
Amperage draw	15 A	20 A	25 A	29 A	15 A 13 A	24 A 21 A
Min. recommended circuit breaker size <sup>2</sup>	15 A (SP)	20 A (SP)	25 A (SP)	30 A (SP)	15 A (DP)	25 A (DP)
Min. recommended wire size <sup>3</sup> (copper)	14/2 AWG	12/2 AWG	10/2 AWG	10/2 AWG	14/2 AWG	10/2 AWG
Min. flow to activate Mechanical units Thermostatic units	0.21 GPM 0.8 l/min 0.21 GPM 0.8 l/min	0.40 GPM 1.5 l/min 0.30 GPM 1.15 l/min	0.40 GPM 1.5 l/min 0.30 GPM 1.15 l/min	0.40 GPM 1.5 l/min 0.36 GPM 1.35 l/min	0.40 GPM 1.5 l/min 0.30 GPM 1.15 l/min	0.77 GPM 2.9 l/mi 0.48 GPM 1.8 l/mi
Water temp. range	Electronic units are adjustable from 86-122°F / 30-50°C					
Energy Factor (EF) (Mechanical / Thermostatic)	0.98 / 0.97 (UEF)	1.0 / 0.99	0.99 / 0.99	0.99 / 0.99	0.99 / 1.0	0.99 / 1.0
Weight	3.44 lb / 1.56 kg					
<b>Dimensions</b> (H x W x D)	6½" / 165 mm x 7½" / 190 mm x 3¼" / 82 mm					
Water volume in unit	0.026 gal / 0.1 l					
Working pressure	150 psi / 10 BAR					
Tested to pressure	300 psi / 20 BAR					

Water connections 4 3/8" O.D. flexible braided stainless steel hose connectors

Mini™ 2-1 is internally restricted to 0.32 GPM / 1.2 l/min. Mini™-E 2-1 is internally restricted to 0.40 GPM / 1.5 l/min.

Mini™ 2-1, 2.5-1, 3-1 & Mini™-E 2-1, 3-1 ship with a 0.5 GPM pressure compensating flow-reducer/aerator that must be installed.

Mini™ 3.5-1, 4-2 & Mini™-E 4-2 ship with a 0.66 GPM pressure compensating flow-reducer/aerator that must be installed.

Mini™ 6-2 ships with a 1.0 GPM pressure compensating flow-reducer/aerator that must be installed.

Mini™-E 6-2 ships with two 0.5 GPM pressure compensating flow-reducer/aerators that must be installed. Substitute 1.0 GPM pressure compensating flow-reducer/aerator if plumbed to 1 sink.



7 years leakage & 3 years parts. Complete warranty online.



All units come complete with pigtail!

## STIEBEL ELTRON

17 West Street
West Hatfield, MA 01088
TOLL FREE 800.582.8423
PHONE 413.247.3380
FAX 413.247.3369
info@stiebel-eltron-usa.com
www.stiebel-eltron-usa.com

<sup>&</sup>lt;sup>1</sup> Nominal mains voltage is 110-120V and 220-240V.

<sup>&</sup>lt;sup>2</sup> This is our recommendation for overcurrent protection sized at 100% of load. Check local codes for compliance if necessary. Tankless water heaters are considered a non-continuous load.

<sup>&</sup>lt;sup>3</sup> Copper must be used. Conductors should be sized to maintain a voltage drop of less than 3% under load.